

Message from the School

Founded in 2003, DC Prep is one of the highest-performing networks of public charter schools in Washington. Using the Universal Design for Learning Framework and the Response to Intervention Model, our faculty invest in building strong interpersonal relationships with students, leveraging a deep understanding of our students' identities and needs to create a compassionate, student-centered, rigorous learning environment where all students are able to better access and engage in academic and social-emotional learning.



100 41ST STREET NE, Washington, DC 20019
Ward 7
(202) 396-3780

Total Students (2021-22 Ever-Enrolled): 341 Total Teachers: 26 Total School Leaders: 3 Grades Served: 4, 5, 6, 7, 8 Principal: Devin Ray Title-I Status: Yes Local Education Agency (LEA): DC Prep PCS

School Instructional Hours

Monday:	08:00 AM - 03:45 PM
Tuesday:	08:00 AM - 03:45 PM
Wednesday:	08:00 AM - 02:00 PM
Thursday:	08:00 AM - 03:45 PM
Friday:	08:00 AM - 03:45 PM

School Uniforms Required: Yes Bus Line(s): 96, 97, U8 Metro Line(s): Benning Rd; Minnesota Ave Before Care Offered: No After Care Offered: Yes

Cost: Sliding Scale

School Program Information

Extended day

Parent Organization

Parent Organization Offered: Yes Parent Organization Contact: Tara O'Flaherty (toflaherty@dcprep.org) Parent Organization Website: Not Provided

Extracurricular & Enrichment Activities

Basketball Team Running Club Cheerleading Prep Squad

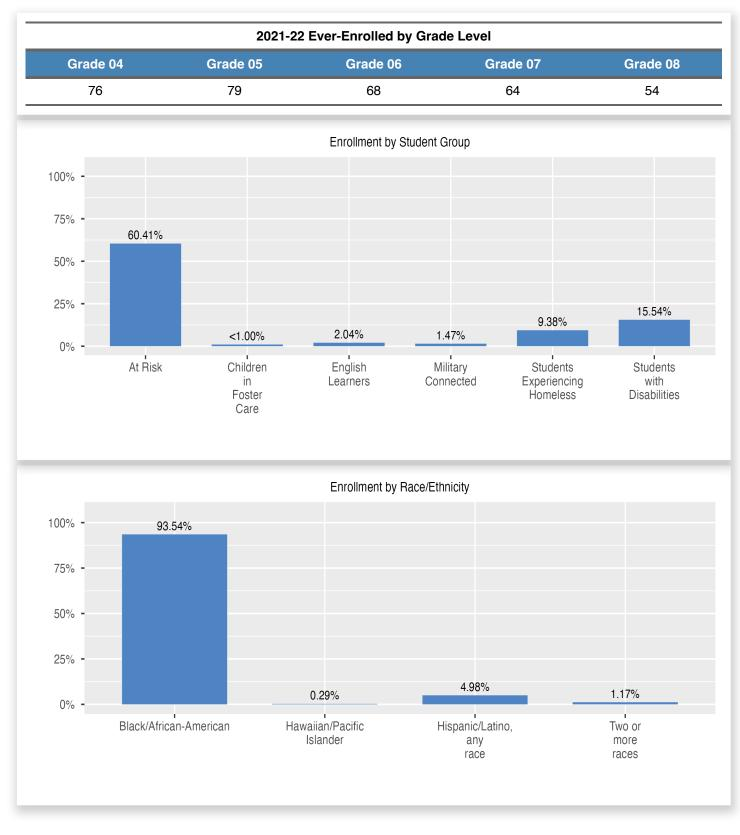




DC Prep PCS - Benning Middle School

288 School Enrollment

The ever-enrolled count is the total number of students who are enrolled at any point during the school year; a student who attends a school for one day or 180 days is counted the same way. For this reason, the ever-enrolled count will always be larger than the audit count.

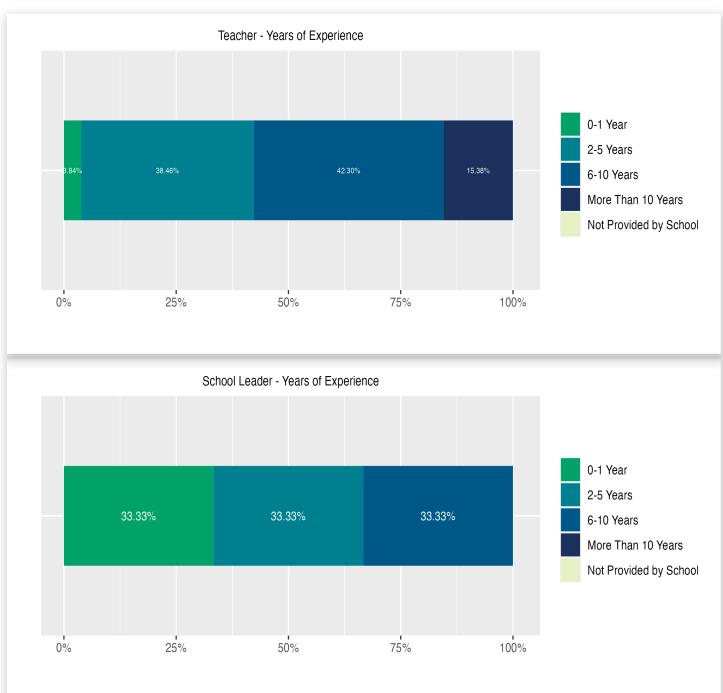






Teacher and School Leader Data

This page includes information about teacher experience levels in DC Public Schools and public charter schools. For DC Public Schools, it also includes information about credentialed and in-field teachers.



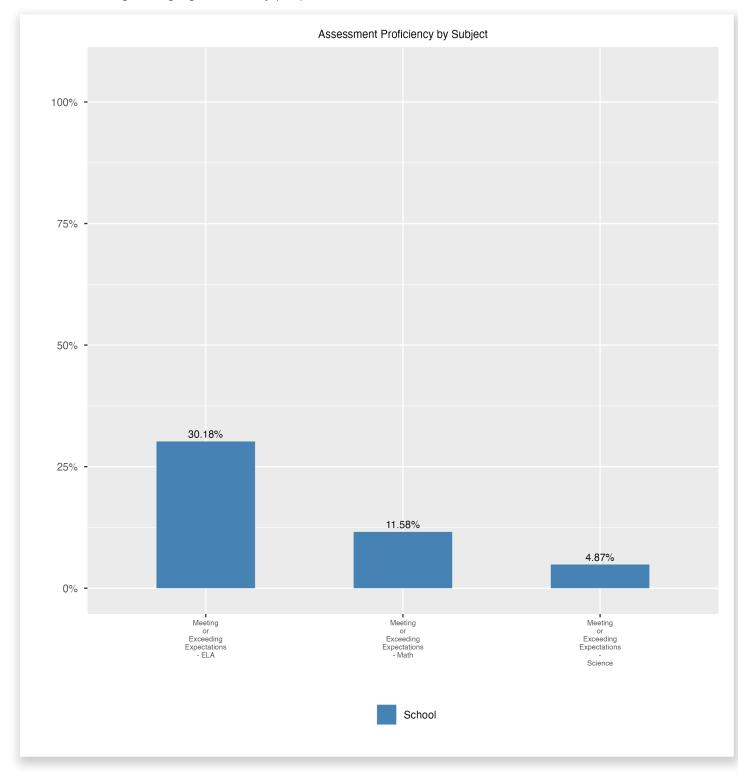
School Safety and Discipline

Information about discipline and school safety in DC, in accordance with the U.S. Department of Education's Civil Rights Data collection, including suspensions and expulsions for students, school related arrests, reported incidents of violence, bullying, and harassment are available in the OSSE Discipline report and data files (https://osse.dc.gov/page/data-and-reports-0).



Assessment Proficiency by Subject

This page shows the percentage of students meeting or exceeding grade -or course- level expectations on statewide assessments in English language arts/literacy (ELA), mathematics, and science.

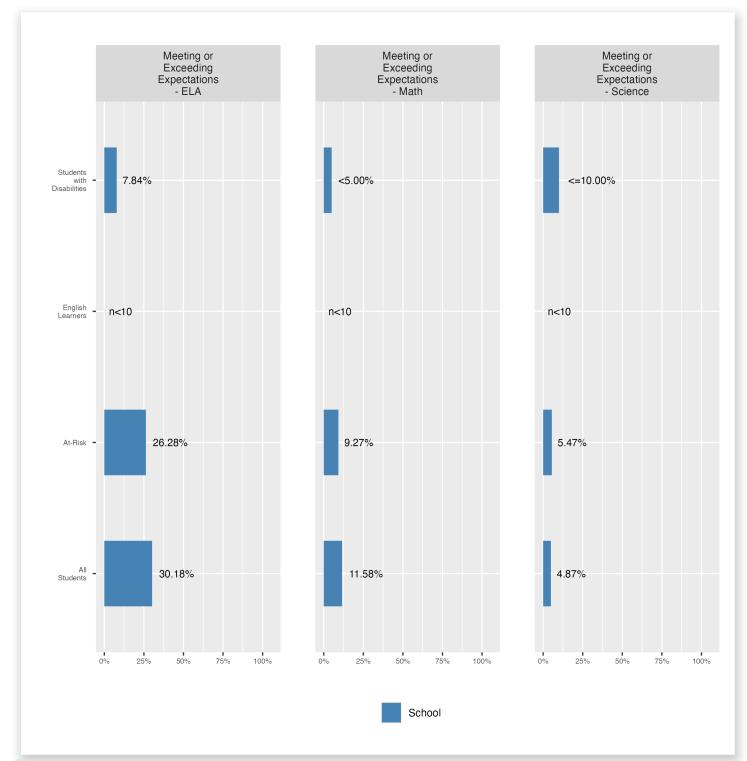






Assessment Proficiency by Group

This page shows the percentage of specific groups of students meeting or exceeding grade- or course-level expectations on statewide assessments.



Proficiency by Subject

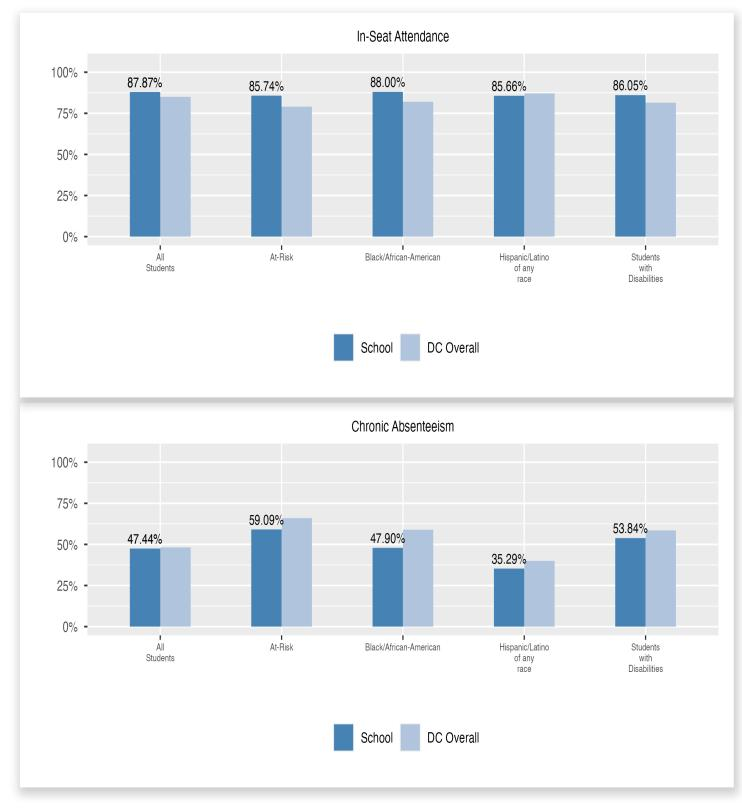
Statewide assessments in science are administered to students in grades 5 and 8, and students enrolled in high school biology. Missing data indicates that a school does not serve students required to take statewide science assessments.

OSSE



Attendance

Review information on attendance below, including in-seat attendance for all students (there is a separate measure of attendance for pre-K students, since pre-K is not compulsory), and the percentage of students chronically absent, meaning that they miss at least 10% of the school days for which they are enrolled throughout the school year at the school.







Student Enrollment Changes

Explore information on how much the population at the school changes throughout the year or from year to year. It shows information about changes in enrollment, including whether students leave or enter the school mid-year, and whether eligible students choose to re-enroll in the school.

